CRL Hand Rails Online



HAND RAILS online

CRL introduces the newest member to our family of online programs. **CRL Hand Rails Online** will allow you to create standard and custom railings to enhance your overall railing production. You have the option to view 2D and 3D generated layouts. Once you construct your layout it's as easy as 1-2-3 to get a quote, print your design, installation pages, and a hardware list.

Key Points:

- Design and Layout Software Tailored for Professionals Doing Handrails, Guardrails, Glass Balustrades, and Windscreen Applications
- Innovative Web-based Program Will Create Layouts, Material/Parts Lists, and Material Cut Sizes
- No Need to Install Additional Software on Your Computer
- Six Easy Steps to Design a Railing System
- Quick Estimates and Orders Can Be Placed Right From the Program
- Continual Upgrades Allow You to Operate Program Without Having to Install Upgrade Packages
- Program Can Be Customized to Fit Your Needs

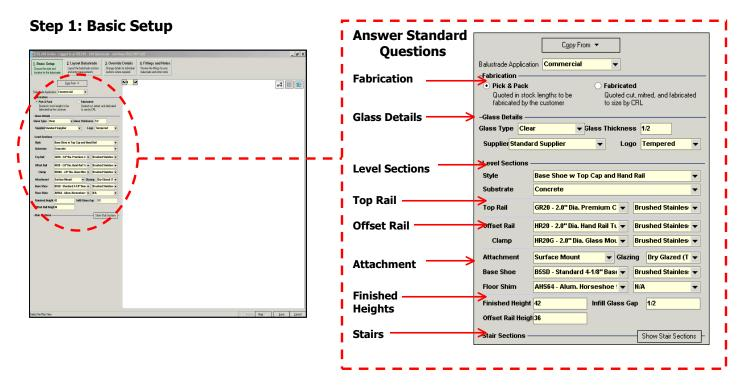
A) The opening screen allows you to start a new railing. Select **New Railing** located on the lower right corner of the screen. Then enter your job name, job number, customer name, railing location, quantity, and purchase order. Once the requested information is complete click on **View Railing** to start generating your layout.

ob Name ALCONY PAUL Int Floor Bolcony at CC & M lass Raling Bid ECK RAIL Loss Wind Break. ARTS LIST GR19	test Brothers Glass & Glazing	Location D38 - Ana Lira M SHOPFRON Q01 - Nathan Ungaro	Quantity	Purchase Order # Date Entered	V Status	Job Number	Balustrade	Quote/Sales #	
int Floor Balcony at DC & M lass Railing Bid ECK RAIL lass Wind Break	AUD0084429 A B S ALUMINI. test Brothers Glass & Glazing								
at DC 6 M lass Railing Bid ECK PAUL lass Wind Break	test Brothers Glass & Glazing	M SHOPFRON Q01 - Nathen Ungaro		1 11/14/2008	Waiting		11 infil Base Shoe w Top Cap a	Í.	П
DC 8 M lass Railing Bid ECK RAIL lass Wind Break	Brothers Glass & Glazing			1 11/14/2008	Waiting		8 infil Base Shoe w Top Cap N/.		1
8 M Iass Railing Bid ECK PAIL Iass Wind Break				1 11/13/2008	Waiting		4 infil Base Shoe w Top Cap N/.		1
lass Railing Bid ECK RAIL lass Wind Break		D79 - Bruce Daton		1 11/13/2008	Waiting		14 infill Base Shoe w Top Cap ar	348875	1
ECK PAIL lass Wind Break	Danny Walsh	D80 - Jose Quinones		1 11/12/2008	Waling		17 infill Base Shoe w Top Cap N	348193	
lass Wind Break	Moniches Glass & Minor	D41- Chris Hanstad		1 11/12/2008	Waiting		13 infill Base Shoe w Top Cap N	348008	
	SOUND GLASS SALES INC	D38 - Ana Lira		1 11/11/2008	Waiting		2 infil Base Shoe w Top Cap N/.	347426	
ARTS LIST GR19	Gallagher's Glass Co.	D41- Ches Hanstad		1 11/11/2008	Waiting		13 infil Base Shoe w Top Cap N	347211	1
	TEST GLASS CO	D38 - Ana Lira		1 11/11/2008	Waiting		6 infil Base Shoe w Top Cap NJ.		
ARTS LIST GRUC510 #2	TEST GLASS CO	D38-Ana Lira		1 11/11/2008	Waling		2 infill Base Shoe w Top Cap N/.		-
ARTS LIST GRUC510	TEST GLASS CO	D38 - Ana Lira		1 11/11/2008	Waiting		2 infil Base Shoe w Top Cap N/.		18
ARTS LIST IS25135M	TEST GLASS CO	D38 - Ana Lira		1 11/11/2008	Waling		14 infill Base Shoe w Top Cap N		185
ARTS LIST 1S1990M	TEST GLASS CO	D38 - Ana Lira		1 REVIEW 11/11/2008	Waiting		6 infil Base Shoe w Hand Rail N		188
ARTS LIST TLSW10 FOR 3/4" GL	ASS TEST GLASS CO	D38 - Ana Lira		1 11/11/2008	Waiting		6 infill Base Shoe w Top Cap N/.		12
ARTS LIST TLSW10 FOR 1/2"GL	ASS TEST GLASS CO	D38 - Ana Lira		1 11/11/2008	Walting		6 infil Base Shoe w Top Cap NJ.		18
ARTS LIST TL9W10	TEST GLASS CO	D38 - Ana Lira		1 11/11/2008	Waiting		6 infil Base Shoe w Top Cap N/.		18
ARTS LIST TL3w10	TEST GLASS CO	D38 - Ana Lira		1 11/11/2008	Waling		2 infill Base Shoe Only Windscre		18
ARTS LIST WET GLAZE SETTINI	G BLOCI TEST GLASS CO	D38 - Ana Lira		1 11/10/2008	Waiting		22 infill Base Shoe w/o Top Cap		10
ivil War GRS Glass Railing System	Bishops Auto Glass	D41- Chris Hanstad		1 11/10/2008	Waiting		22 infill Base Shoe w/o Top Cap	346404	18
ARTS LIST GR5UB25	TEST GLASS CO	D38 - Ana Lira		1 11/10/2008	Waiting		10 infil Base Shoe w Top Cap ar		18
ienenez Glass Raling	Coyote Glass LLC	D41- Ches Hanstad		1 11/10/2008	Waiting		10 infill Base Shoe w/o Top Cap	346395	18
ARTS LIST HR20NC / HR20M / H	R20A / TEST GLASS CO	D38-Ana Lira		1 11/10/2008	Waling		8 infill Base Shoe w Hand Rail N		18
aperLoc Glass Railing System	Tom Tosti's	D41- Chris Hanstad		1 11/10/2008	Waling		9 infill Base Shoe w/o Top Cap a	345392	18
ARTS LIST HR20A	TEST GLASS CO	D38 - Ana Lira		1 11/10/2008	Waiting		4 infill Base Shoe w Hand Rail N		188
aper Loc Glass Railing System	Audrey Matlock	D41- Ches Hanstad		1 11/10/2008	Waiting		50 infil Base Shoe w Top Cap N	346372	188
ARTS LIST HR15NC	TEST GLASS CO	D38 - Ana Lira		1 11/10/2008	Waiting		4 infil Base Shoe w Hand Rail N		188
2309 Muhly Cv	Anchor Ventana Glass	D41- Chie Hanstad		1 11/10/2008	Waling		7 infil Base Shoe w Top Cap N/.	346342	18
ARTS LIST HR15M	TEST GLASS CO	D38 - Ana Lira		1 11/10/2008	Waiting		4 infil Base Shoe w Hand Rail N		-188
ARTS LIST HR15H	TEST GLASS CO	D38 - Ana Lira		1 11/10/2008	Waling		4 infil Base Shoe w Hand Rail N		188
eeline Maka	Didcastle Glass	D41- Chris Hanstad		1 11/10/2008	Waiting		5 infill Base Shoe w Top Cap N/.	346303	18
ARTS LIST HR15C	TEST CASS CO	D38 - Ana Lira		1 11/10/2008	Waiting		4 infil Base Shoe w Hand Rail N		18
AD UST HR15A	TEST GLASS CO	D38 - Ana Lira		1 11/10/2008	Waiting		4 infil Base Shoe w Top Cap and		18
rant Humphries	Centeral Glass and theor	D41- Chris Hanstad		1 11/10/2008	Waiting		15 infill Base Shoe w/o Top Cap	346214	T
Job Name BALCONY RAI				Job Number		alastanda at ind	Il Base Shoe w Top Cap ar	View Balustrade	-
Indo Details Consect Details Quo Customer Name TEST GLASS Balantade location D31 - Ame Li Quantity Punchese Order # Status Waiting Private Notes	i C0	·		• •• ••		8		Installator J Flors Cade Hardware J Nultiple Reports. Order Hardware	3

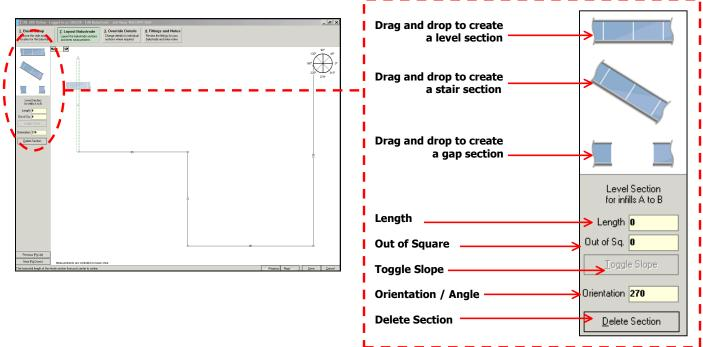
Job Name B	ALCONY RAIL							
Job Details Contact	t Details Quote Details							
Customer Name	TEST GLASS CO							
Balustrade location	D38 - Ana Lira							
Quantity	1							
Purchase Order #								
Status	Waiting Date Entered 11/14/2008							
Private Notes								

Job Information Selection:

B) In **Step 1: Basic Setup**, simply answer standard questions regarding your application. If you are a frequent user and have accumulated a library history just click on **Copy From** and you are half way done.



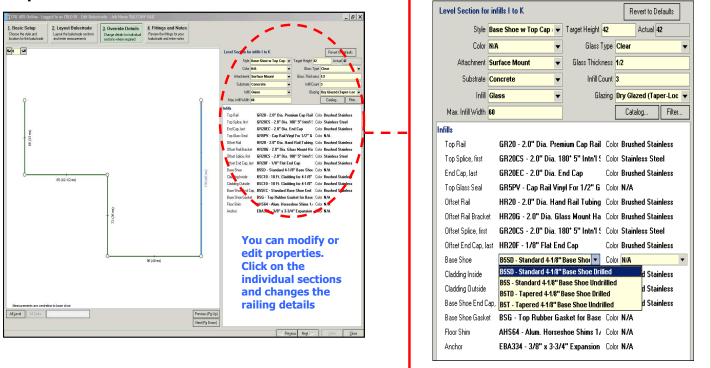
C) In **Step 2: Layout Railing**, drag a line in the drawing screen and drop near a junction to add a level section, stairway, or a gap. This is a drag and drop process. **Step 2** will allow you to create standard and custom applications. The angle finder is a quick reference to determine a standard or custom angle.



Step 2: Layout Railing

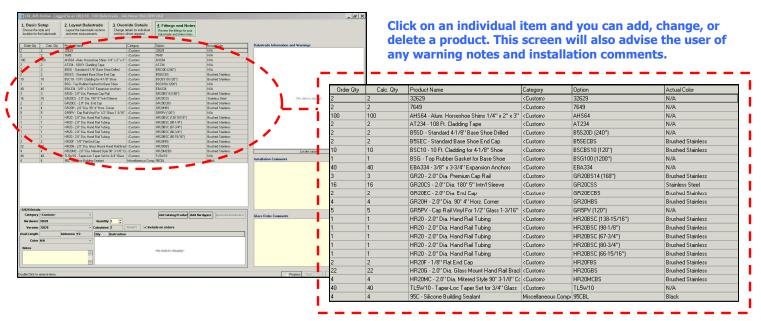
D) In **Step 3: Override Details**, you can modify or edit properties. Click on the individual sections and change the railing details. Here is where your imagination comes into play. As a user you can mix and match the style, finish, attachment, substrate, panel widths, parts list, and more.



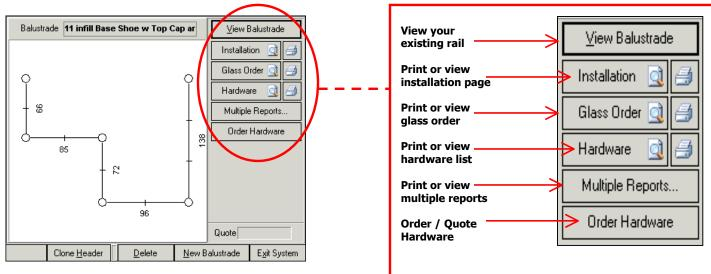


E) In **Step 4: Fittings and Notes**, you can review the fittings, add and delete hardware, and enter notes. This screen will advise you of any warning notes and installation comments. **Important Note:** Save the railing before you exit, close the application and save again. The program will send you back to the opening page. You can print your design, order, or request a quote.

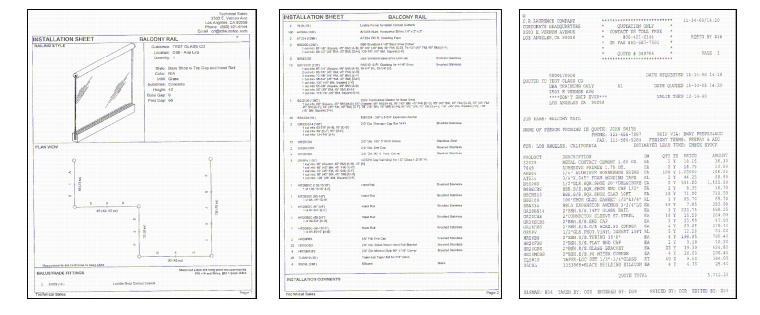
Step 4: Fitting and Notes







Final Product:



Request your **FREE** trial today. Sign up for the CRL Hand Rails Online Webinar to get started. Contact us with any questions, ideas or comments about Hand Rails Online at (800) 421-6144 or (323) 588-1281, ask for Ext: 7730. You can send an e-mail to **railings@crlaurence.com.** CRL strives to be an ever-improving company and values your opinion.