

GSD52 SOFT CLOSE **SLIDING DOOR SYSTEM**



Three independent rollers attached to the clamps offer a smooth

rolling motion and prevent the clamp assembly from jumping off the track. A hydraulic damper within the track acts as a soft-closing mechanism to prevent sliding door impact.

The GSD52 can be wall mounted or ceiling mounted. The robust clamping and roller system can support glass panels weighing up to 80 kg and is suited to 8 mm, 10 mm, 12 mm & 13.52 mm thick glass.

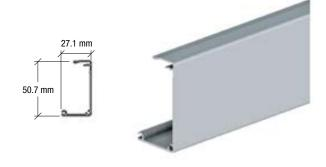
The GSD52 Slim-Line Sliding Door System is easy to install and economical. There is no need for any glass clamping notch preparation. Coupled with its slim sightline, the GSD52 is an ideal solution for every designer and installer.

CAT. NO.	DESCRIPTION	SIZE	COLOUR
GSD522MK1TB	GSD Kit with Soft Close	2000 mm	Brushed Aluminium
GSD522MK1TSA	GSD Kit with Soft Close	2000 mm	Satin Anodized
GSD523MK1TB	GSD Kit with Soft Close	3000 mm	Brushed Aluminium
GSD523MK1TSA	GSD Kit with Soft Close	3000 mm	Satin Anodized
GSD524MK1TB	GSD Kit with Soft Close Bi Parting	4000 mm	Brushed Aluminium
GSD524MK1TSA	GSD Kit with Soft Close Bi Parting	4000 mm	Satin Anodized
GSD522MFPK1TB	GSD Kit with Soft Close and Fixed Panel	2000 mm	Brushed Aluminium
GSD522MFPK1TSA	GSD Kit with Soft Close and Fixed Panel	2000 mm	Satin Anodized
GSD523MFPK1TB	GSD Kit with Soft Close and Fixed Panel	3000 mm	Brushed Aluminium
GSD523MFPK1TSA	GSD Kit with Soft Close and Fixed Panel	3000 mm	Satin Anodized

GSD52 SLIM-LINE SLIDING DOOR SYSTEM

COMPONENTS





GSD52TR
Aluminium Top Track







3 GSD52CR3
Three Wheels Carriage Roller with Hook

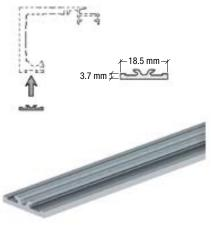


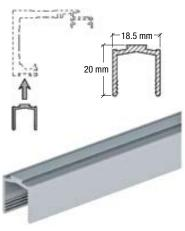


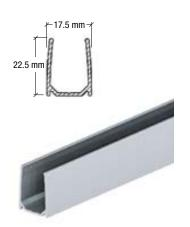


GSD52EC End Cap

CRL3978 - Satin Anodised LS307BS - Brushed Aluminum Single-U Stainless Steel Floor Guide



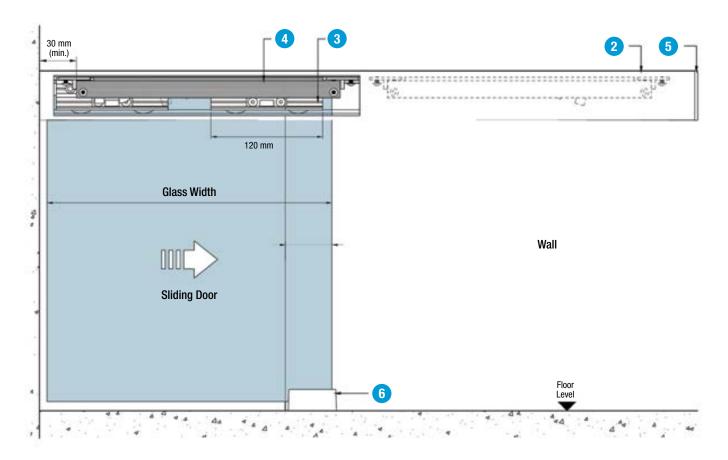




GSD1FCPBAluminium Cover Piece



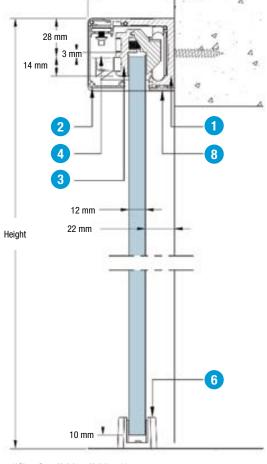
WALL MOUNT SLIDING DOOR SYSTEM



GSD52 Wall Mounted Sliding Door System is available with the following standard components as a complete system:

- 1 GSD52TR Aluminium top track
- 2 GSD52FC Clip-on aluminium cover
- 3 GSD52CR3 Three wheels carriage rollers glass clamp with hook
- 4 GSD52HY72 Hydraulic damper
- 5 GSD52EC End cap (LH&RH)
- 6 CRL3978/ LS307BS Single-U floor guide
- 7 GSD1FCPB Aluminium cover piece





GSD52 SLIM-LINE SLIDING DOOR SYSTEM

CEILING MOUNTED SLIDING DOOR SYSTEM WITH FIXED PANEL

GSD52 Wall Mounted Sliding Door System is available with the following standard components as a complete system:

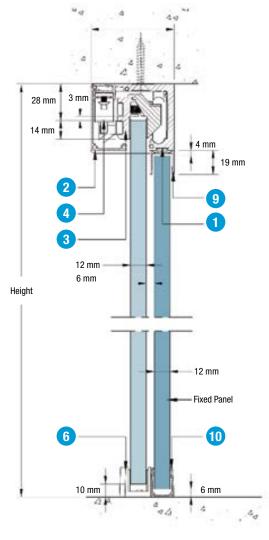
- 1 GSD52TR Aluminium top track
- QSD52FC Clip-on aluminium cover
- 3 GSD52CR3 Three wheels carriage rollers glass clamp with hook
- 4 GSD52HY72 Hydraulic damper
- 5 GSD52EC End cap (LH&RH)
- 6 CRL3978/ LS307BS Single-U floor guide

Ceiling Mounth with

Fixed Glass Panel Below Track

- GSDTC Dovetailed U-Channel
- 10 GSDBC Bottom U-Chanel





**Glass Door Height = Height -40 mm



AVDB4349_6.19